

HOLLEY EFI ECU TERMINAL CRIMPER 567-100



OVERVIEW:

These crimpers are intended to be used with TYCO pins as used in kit 558-408 or as individual part numbers below:

16-18ga pin TYCO # 3-1447221-3

20-22ga pin TYCO # 3-1447221-5



INITIAL SETUP:

- 1. These crimpers ship with a support assembly that is not used with TYCO pins. To remove it start by loosening the nut (**Figure 1**) using a 9/32 wrench or socket.
- 2. Re-install and snugly tighten the nut (**Figure 2**). Take care not to overtighten the nut as damage to the tool can occur.
- 3. Terminals will sometimes need to have the crimped portion (see above) squeezed inward slightly with pliers prior to fitting in the tool.




Figure 1






Figure 2


DO'S AND DON'T'S

CORRECT




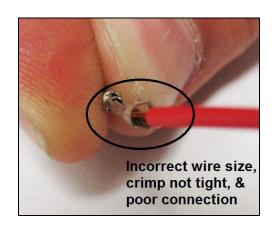
INCORRECT











Holley Technical Support: 1-866-464-6553

2016 © Holley Performance Products, Inc.

199R11022 Date: 6-9-16